

- **1** Why invest in Cambodia?
- 2 Why invest in agriculture?
- **3** Business enabling environment.
- 4 Key value chains for investment.

KEY INFORMATION:



16.7
Total
population
(million)



9.0
Labour
force
(million)



28.5 *GDP, 2023 (billion USD)*



1,785GDP per capita, 2023 (USD)



17.8
Foreign
reserves
(billion USD)

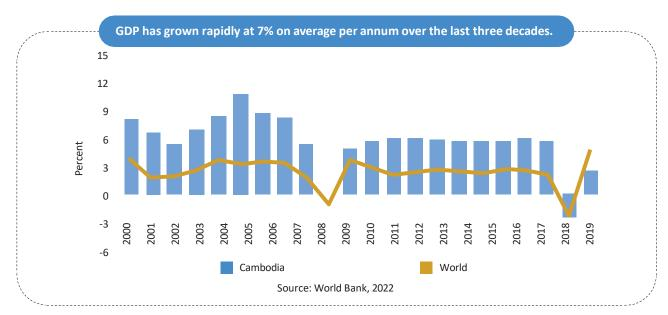


22.2%Share of agriculture to GDP



1. Why invest in Cambodia?

- Macro-economic and political stability.
- GDP growth: 7 percent on average over the last 30 years.
- World Bank lower middle-income status in 2015.
- UN LDC graduation in 2027.
- Halved multidimensional poverty over the last 10 years from 36.7% in 2014 to 16.6% in 2022 (UNDP and Oxford University).



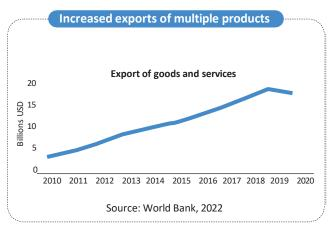
Inflation rate: < 4%

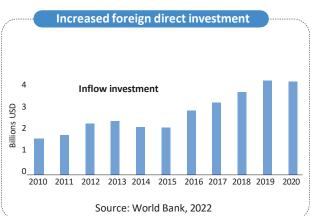
Tourist arrivals: 6 million

Stable exchange rate: USD 1 = 4,100 Riel 4G coverage: 80% of the population

Competitive wage: USD 200 per month

Labour force: > 60% population < 35 years





2. Why invest in agriculture?

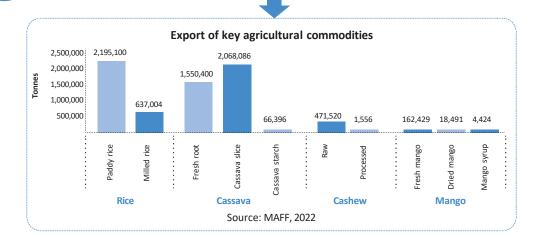
The Royal Government of Cambodia in the 7th mandate has a strong commitment to agriculture development.

Agriculture value chain development is one of the six priorities for the Prime Minister and the Royal Government of Cambodia.

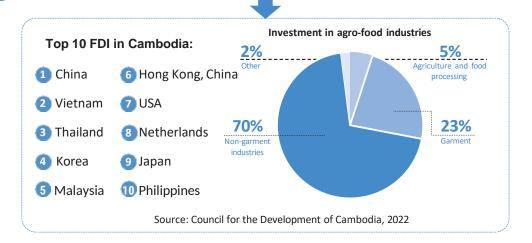
- Improving agriculture value chains.
- Greening value chains (sustainable, climateresilient and low emission pathway)
- Establishing agro-industrial parks.

- Developing supporting infrastructure.
- Reducing electricity costs.
- Promoting the use of renewable energy.
- Enhancing public and private partnership.

More than 80 percent of agriculture produce has been exported as raw commodities. There are opportunities for significant value creation.



Investment in agrifood processing is low. With investment, Cambodia can be a food processing and exporting country to global markets.



3. Business enabling environment

1. Market access

Located in the heart of South East Asia and with preferential free trade agreements, Cambodia has worldwide access to global markets.

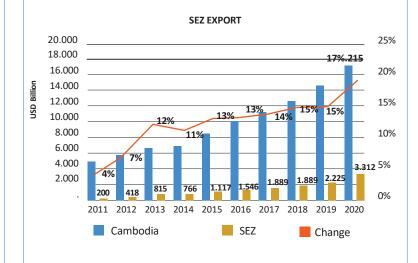
RCEP will connect -30% of world's population and output





2. Special economic zones (SEZ)

A new regime for SEZs connecting the Cambodian agrifood system to markets through land, sea and air.







China will offer a **97.5 percent** reduction and elimination of tariffs.



South Korea will offer a **95 percent** reduction and elimination of tariffs.

3. Fast, prompt and reliable service

Qualified investment projects will be reviewed and approved in 23 working days.







ប្រព័ន្ធមញ្ជាតែងួយខាតិ NATIONAL SINGLE WINDOW 4. Cambodia is among the region's most favorable economies for foreign investment with incentives specifically tailored to support agrifood business.



Key incentives for investors:

- Income tax exemption for up to 9 years.
- Export tax exemption.
- Full import duty tax exemption on construction material, equipment, etc.
- Value-added tax exemption for local inputs.
- 150 percent tax reduction for research and development, employee welfare, etc.

5. Supporting private sector development







6. Logistics interim master plan

332 projects USD 48 billion




Expressway from Phnom Penh to Preah Sihanouk province.




A newly opened international airport in Siem Reap province.

7. Cambodia has sound legal frameworks





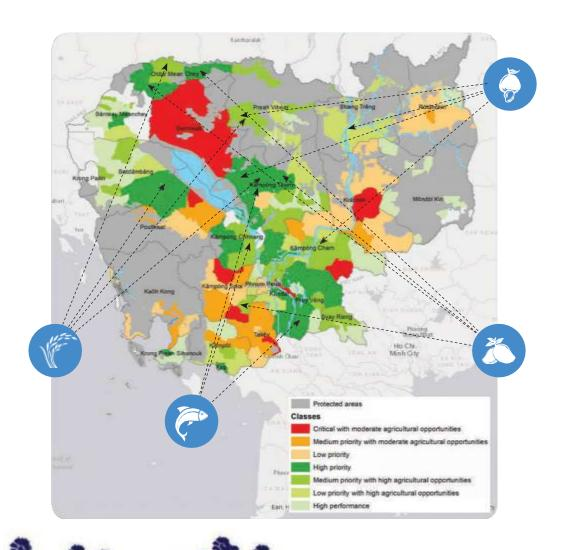




- Pentagon Strategy 2023-2028
- Cambodia Digital Economy and Society Framework 2021-2035
- Cambodia Trade Integration Strategy 2019-2023
- Cambodia Industrial Development Policy 2015-2030
- Law on Special Economic Zones
- → Law on Land 2001
- Law on Investment
- → Law on Intellectual Property
- ◆ Law on Consumer Protection

- Law on Competition
- Law on Geographic Indication
- → Law on Agriculture Cooperatives
- Law on Food Safety
- Law on Plant Protection and Phytosanitary Measures
- → Law on Animal Health and Production
- → Law on Fisheries
- Law on Forestry
- Law on Environmental Protection and Natural Resource Management

4. Key value chains for investment





Cambodia has premium fragrant varieties, like Phka Rumduol, achieving the World's Best Rice Award five times.

Cambodia has more than 6.3 million tonnes of paddy rice surplus (fragrant and white rice) for export.



Cambodia is the third largest cashew producer in the world.

National variety (M23) provides high yield, a large seed, desirable taste, a golden colour and good nutritional values.



Cambodia is the sixth largest mango producer in the world.

National variety (Keo Romeat) provides high yield, good taste and opportunities for fresh and processed market development.



Cambodians are the largest consumers of freshwater fish per capita in the world.

Increasing domestic aquaculture will reduce dependence on and exploitation of natural resources and open opportunities.



Why Investing in Rice Value Chain?



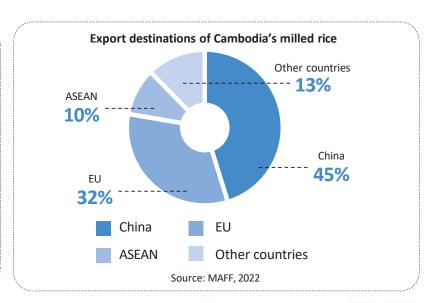
World's Best Rice Award

Premium fragrant variety: Phka Rumduol 2012, 2013, 2014, 2018, 2022

Rice production, consumption and export in Cambodia (2022) 515 11.62 12 510 10 505 **iiii** 6 **4** 4 493 2.19 Rice Export of Export of Domestic Export Export production milled rice planting value of value of milled rice (tonnes) -tonnes) (tonnes) Source: MAFF, 2022

Key facts:

- China signed an MoU with Cambodia for the import of 200,000 tonnes milled rice per annum.
 Cambodia aims to increase to 400,000 tonnes for MoU 2024 and onwards.
- Indonesia signed an MoU with Cambodia for the import of 1,000,000 tonnes milled rice from 2024 to 2028.



Target exports: milled rice























Investing in Rice Value Chain

Why rice?

- Production surplus of 6.3 million tonnes paddy rice per year.
- Government strategy is to increase the export of milled rice by 25% by 2025 from 700,000 to 1 million tonnes.
- Government strategy is to promote the production of unique varieties based on geographic indication and standards-based production methods (organic, low carbon emission, wildlife friendly, deforestation-free).

- Improved climate-smart and sustainable rice production.
- Increased rice storage capacity for preserving paddy rice quality.
- Increased rice milling capacity by using state-ofthe-art technologies and circular economies (rice husk gasifier, rice bran oil, rice husk brick, fertilizer, etc.).
- Increase exports to diversified markets by promoting Cambodian rice brands and standards, i.e. organic, Ibis Rice, low GI rice, Sustainable Rice Platform.



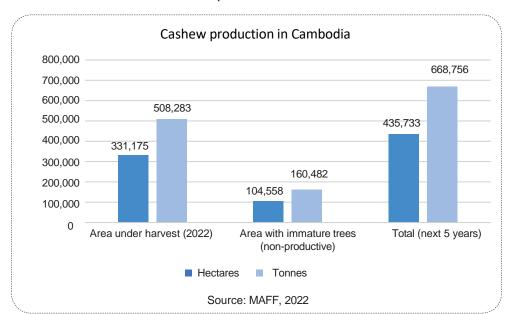
Why Invest in Cashew Value Chain?



Cashew production globally 1,000,000 800,000 600,000 Tonnes 400,000 200,000 Cambodia Viet Nam Indonesia Tanzania Benin Faso Nigeria hilippines Guinea-Bissau Brazil Mozambique Source: FAOSTAT, 2023

Key facts:

- Cambodia is the 3rd largest cashew producer in the world.
- Presently, 10% of cashew is processed in Cambodia and the remainder is exported unprocessed to neighboring countries.
- The Royal Government of Cambodia is committed to deforestation-free cashew production.



Target exports: processed cashew























Investing in Cashew Value Chain

Why cashew?

- Two to five times the average of global yield per hectare (1.2-3.0 tonnes/ha in Cambodia versus global average 0.6 tonne/ha).
- National seed variety (M23) is high yielding with a large seed preferred by markets, a desirable taste, a golden colour, and good nutritional values.
- Government strategy is to promote production based on geographic indication and standards-based production methods (organic and deforestation-free).

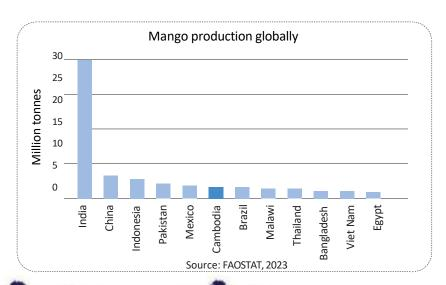
- Improved climate adapted, standards-based and deforestation-free cashew production.
- Increased number of collection centres for drying, sorting and storing high quality cashew.
- Increased cashew processing capability by utilizing state-of-the-art factories and integrating green circular economies such as cashew shell oil and fertilizer production.
- Improved trade facilitation by setting up trade gateways and market access.



Why Invest in Mango Value Chain?

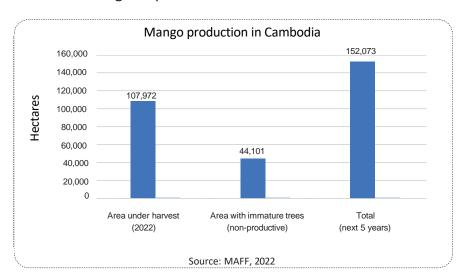
National variety known: Keo Romeat

- Good for fresh eating
- Good source of sweetener
- Good for drying
- Good for juicing and pulping
- Harvest 2 to 3 times per year



Key facts:

- Cambodia is the 6th largest mango producer in the world.
- Presently, 9% is consumed fresh while 4% is processed in Cambodia and exported. The remaining 87% is exported for fresh consumption and for processing in other countries.
- Sanitary and phytosanitary (SPS) protocols on mango exports with China and South Korea are in place.
- Opportunities for Geographic Indications, deforestation-free, GAP and organic production.



Target exports: fresh and processed mangoes



















Investing in Mango Value Chain

Why mango?

- Unique national variety (Keo Romeat) has a yield (12 tonnes/ha) that is 60% greater than the global average (7.2 tonnes/ha).
- Production scale and year-round production (2 to 3 harvests per year) is suitable for largescale processing factories.
- Increased export opportunities for fresh fruit and processed products, such as dried, pulped, juiced and canned mangoes.

- Improved climate-smart and deforestation-free mango production.
- Increased vapour and water treatment operations to meet SPS
- requirements for fresh mango exports.
- Increased mango processing operations to meet international export standards.
- Strengthen the government's SPS system to enable increased export.



Why Investing in Aquaculture Value Chain?







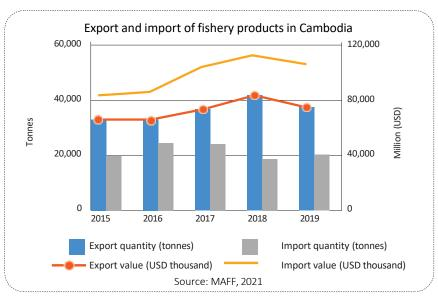




Fish catch, aquaculture and demand in Cambodia 1,000,000 18.00 900,000 800,000 700,000 600.000 500.000 400,000 300,000 200,000 100,000 Inland and marine catch (tonnes) Aquaculture production (tonnes) Cambodia population (million) International tourist arrival (million) Source: MAFF, 2021

Key facts:

- Cambodia harvests approximately 900,000 tonnes of fish per year. On a per capita basis, Cambodia produces and consumes more fish than any other country globally.
- 47% is wild capture and 38% is farmed freshwater aguaculture (ponds, rivers and lakes). The remaining 14% is marine capture in coastal areas.
- Fish accounts for about 75% of animal protein intake in Cambodia.
- Opportunities exist for increased aquaculture production with climate mitigating and sustainable production standards.



Target exports: live and processed fish



















Investing in Aquaculture Value Chain

Why aquaculture?

- Increase domestic freshwater aquaculture production for fish import substitution and for increased export opportunities.
- Landscape and water availability well suited for aquaculture production and feed production opportunities.
- Numerous high-value fish/crustacean species with significant potential for aquaculture production.

- Promote competitive species with high export value and domestic favourability.
- Improve seed, hatchery and fingerling distribution systems.
- Establish efficient fish feed processing plants via agricultural backward linkages.
- Increase and expand current and new aquaculture farms to reach commercial scales and meet SPS standards.
- Establish commercial scale fish processing companies for domestic and export markets.

Preliminary Feasibility Analysis for each Value Chain



Investment Case 1 - Rice

- Improve capacities and productivity of 20,000 households.
- Improve production standards of 50,000 ha of land.
- Strengthen capacity of 500 extension workers.
- Improve seed supply for 20 rice seed producer groups.
- Establish 5 additional rice drying centres.
- Establish 5 additional rice milling factories.
- Improve rice trade, branding and logistics system.



Investment Case 2 - Cashew

- Improve capacities and productivity of 30,000 households.
- Improve sustainable and climate adapted production on 100,000 ha
- Strengthen capacity of 300 extension workers.
- Strengthen capacity 100 local collectors.
- Establish 5 drying and collection centres.
- Establish 5 large-scale processing factories.
- Trade facilitation, product standards, and voluntary industry sustainability standards and benchmarking.



Investment Case 3 - Mango

- Improve capacities and productivity of 20,000 households.
- Improve sustainable and climate adapted production on 60,000 ha.
- Strengthen capacity of 300 extension workers.
- Establish 5 vapour or heat treatment centres.
- Establish 5 large-scale processing factories.
- Establish 3 export gateways.
- SPS system improvement, trade facilitation, product standards, and voluntary industry sustainability standards and benchmarking.



Investment Case 4 - Aquaculture

- Improve production capacities of 2,000 households.
- Improve or establish 2,000 aquaculture farms at commercial scale.
- Establish 100 hatchery farms.
- Strengthen capacities of 200 technical officials.
- Establish 1 fish feed production plant.
- Establish 2 large-scale fish processing factories.
- Strengthen 2 aquaculture research and development centres.

Note: MAFF and FAO are working to fine-tune this proposed feasibility analysis. Blue colour: Public sector investment; Black colour: Private sector investment

Hand-in-Hand Feasibility Analysis

SUMMARY

USD 1,253 M

Investment cost

~20.2%

Average IRR

USD 180 M

NPV

~ 4.2 M
Beneficiaries

~1.1 MtCO₂-eq/year

Emission Reduction

Investment Case 1



Cost (USD):

~183 M

IRR (%):

19%

NPV:

~6 M

Sustainability Benefits

Beneficiaries: ~1 million

Income increase per ha:

~USD 358/year

Emission reduction:

~432,334 tCO₂-eq/year

Investment Case 2



Cost (USD):

~640 M

IRR (%):

24%

NPV:

~162 M

Sustainability Benefits

Beneficiaries: ~1.3 million

Income increase per ha:

~USD 503/year

Emission reduction:

~92,326 tCO₂-eq/year

Investment Case 3



Cost (USD):

~295 M

IRR (%)

18%

NPV:

~9 M

Sustainability Benefits

Beneficiaries: ~1 million

Income increase per ha:

~USD 231/year

Emission reduction:

~38,479 tCO₂-eq/year

Investment Case 4



Cost (USD):

~135 M

IRR (%):

20%

NPV:

~7 M

Sustainability Benefits

Beneficiaries: ~0.9 million

Income increase per farm:

~USD 9,652/year

Emission reduction:

~552,210 tCO₂-eq/year

Note: the results here are preliminary and subject to further analysis.